



## BTH GRADE English Class

#### Semana 20 Lunes 24 al 28 de Agosto





- Look for a confortable and quiet place for the class
- Do not eat during the class
- Turn off your microphone during the class.
- Take notes during the class in your notebooks or worksheet.



## Welcome to class!

**Rules for the class** 





## **Class Objectives**

<u>Objetivo</u>: Demostrar ideas generales e información explicita en textos adaptados y auténticos simples en diversos formatos audiovisuales.

<u>Objetivo de la clase</u>: Aplicar vocabulario relacionado a las vacaciones.







Remember you have one week to send this work so you must send it between Friday 28th and Monday 31st of August.

mariajose.hidalgo@colegio-mansodevelasco.cl +56949492427







# Today

#### **Retroalimentación de Contenidos**

In this lesson we will review some important contents that we previously work.





## Guide work

#### Steps for the class

1) During summer vacation we visit a lot the swimming pool. We are going to read a brief text talking about this vacaction activity.

2) After reading the text we are going to answer some questions about this.

3) Finally the homework in which you have to create an invitation to visit a place, swimming pool, beach, city, etc.





## Read the next text





#### FLORIDA HOTEL SWIMMING POOL

08:00 - 22:00 Monday - Saturday Sunday 09:00 - 17:00

- No diving.
- No running.
- No eating or drinking in the pool.
- Use the steps to go into the pool.
- Children should be with an adult at all times.
- **Respect the lifeguard at all times.**



### Answer True or False

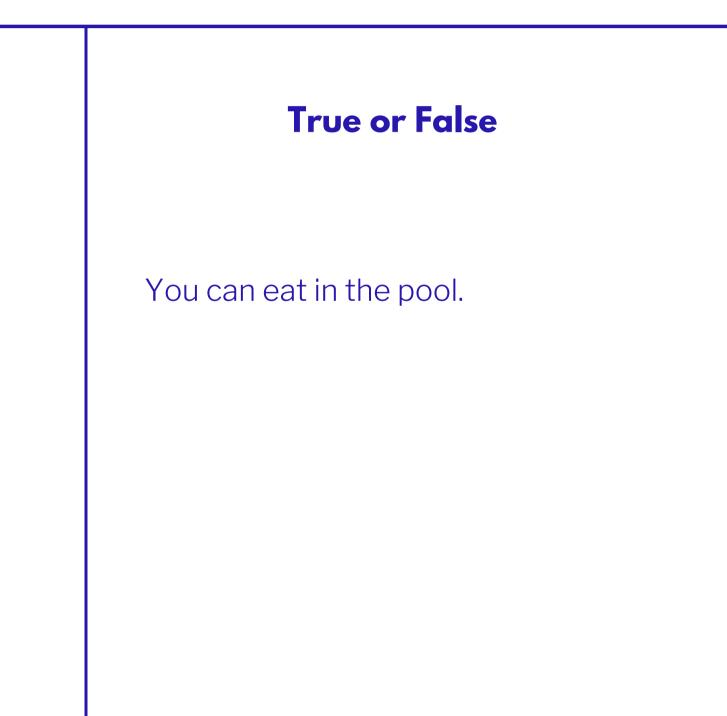
#### **True or False**

The swimming pool is open every day.

**True or False** 

The swimming pool is open at 8:00 on Sunday.







### Answer True or False

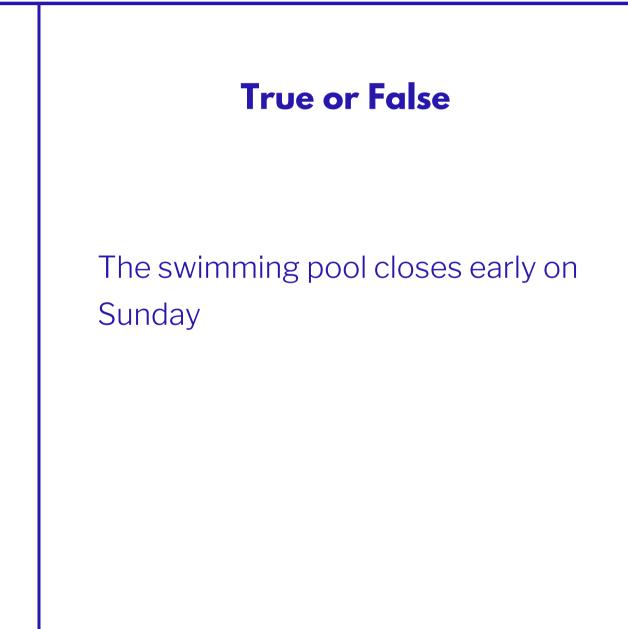
#### **True or False**

Children can swim alone.

#### **True or False**

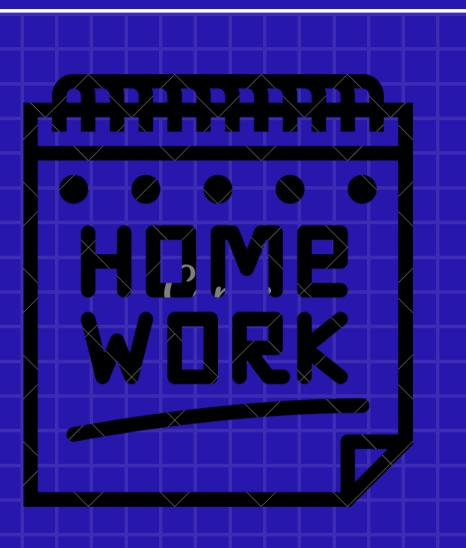
You can't dive into the pool.







>



## **FOMEWORK**

#### Try and Learn

Add instructions or guidelines here. You can also put in the amount of time allotted for this.





## Create an invitation to visit a place that you like



Example: You can draw a picture of that place and write the reason you have to visit there.

Puedes dibujar el lugar que eligas y escribir porque debemos ir a visitarlo o conocerlo.



# Thank you for joining today's class.

See you next class!!

